

**EASY. RELIABLE. WORTH IT.** 

#### **SOLUTIONS:**

Chemicals, Oils, Fuels, and Lubricants



## ANOVA

We believe in a safe, clean, efficient world where industrial resources are always accessible, anytime, anywhere.

The way we're achieving this for each customer is by making tank monitoring...

#### EASY.

- Easy out-of-the-box
- Unparalleled industry expertise, and local support
- Mobile apps
- Integration with your ecosystem
- · Hardware-as-a-Service (HaaS) option

#### THE MOST TRUSTED **TANK MONITORS**

- Fuels, oils, and lubricants
- Chemicals
- Propane/LPG
- Industrial Gases
- Helium ISO, Mobile Assets, and Advanced PLC Systems
- Mobile, Satellite, C1/D1

#### RELIABLE.

- High-quality, purpose-built solutions
- Lifetime reliability

#### **THE MOST ACTIONABLE TANK ANALYTICS SOFTWARE**

- Software for you to manage, monitor, report and alert
- Mobile app for your field team
- Integrations for your business to deliver insight across your
- Mobile app for your customers to market direct and enable information access

#### **WORTH IT.**

- Superior customer economics
- Clear and demonstrable ROI
- Deep, actionable insight
- Compelling risk reduction
- · The best business value

#### **REAL INDUSTRY EXPERTISE**

- Responsive customer support experts, 24/7
- Local field operations teams
- Comprehensive training services
- Experienced integration services

#### **WORLDWIDE SERVICE BUILT STRONG.**

A unified software architecture connecting information from tanks, sensors, sites, containers, ISO and mobile assets, trucks, rail, and more with core and business services.

Designed and built for privacy, security, and compliance.

#### UNIFIED SOLUTIONS.

## DRIVE PROFITABILITY

#### Unmonitored vs. Monitored **PROFITABILITY BREAKDOWN**

- 2. Assess data.
- 3. Action the insight. 4. Measure outcomes.



#### **CUSTOMER TANK**

Tank Size: 500 gal Annual Usage: 5,000 gal

30%	
FILL	

200 gal



Monitored Tank

300 gal

Efficient delivery

- \$100

33

**GALLONS DELIVERED** 150 gal Number of gallons sold per delivery.

- \$100

#### - \$100

#### **ANNUAL STOPS**

**SAVINGS** 

**DELIVERY COST** 

Number of stops made at this customer's tank location annually. Reducing annual stops impacts annual profit.

Cost of product, labor, etc. to make

a delivery to this customer's tank.

Making an efficient delivery at the appropriate

**\$0** 

\$1,200

**\$1.700** 

16

#### Anova helped us map out and drive

in direct distribution cost savings by showing us the optimal locations to place our 10,000 tank monitors.

- Anova Customer







## ANOVA

#### THE ANOVA DIFFERENCE.

From avoiding runouts and driving new efficiencies in fuels, oils, lubricants, and chemicals distribution, to optimizing operational and supply chain costs, Anova delivers benefits to customers at every level.



#### **SUPPLY CHAIN COST REDUCTION**

Operational optimization to reduces costs and increase profitability without sacrificing service levels.



#### STOCKOUT PREVENTION

Forecasting and alerts to prevent inventory stockouts that results in production delays, fines, and loss of customers.



#### **MOBILE ASSET TRACKING**

Monitoring and tracking of assets in transit around the world to prevent product loss and create audit trails.



#### **DATA ANALYSIS**

Actionable insights to drive efficiencies, minimize capital costs, and prevent product loss.



#### **HEALTH & SAFETY**

Accurate data and instant notifications to quickly and safely address issues.



#### SUSTAINABILITY

Efficiency helps the environment with fewer road miles, reduced emissions, and spill prevention.

Anova has helped customers achieve a

60%

AVERAGE FILL RATE

30% more than the industry average





## DRIVING EFFICIENCY AND SUSTAINABILITY



#### MEETING SUSTAINABILITY GOALS

We work with thousands of companies around the world, enabling them to meet their sustainability goals, be more productive, reduce their energy use, and lower emissions.

#### LESS DRIVING, LOWER EMISSIONS

nova's routing software helps your rucks spend less time on the road. turns out that better capacity utilization isn't just good for your

#### **CONSERVE ENERGY**

or going to waste with up-to-date status alerts.

#### TAKING RESPONSIBILITY, BEING RESPONSIBLE

Anova's remote monitoring tools help your business, your customers, and the environment. Doing good and doing well aren't mutually exclusive. Anova's remote monitoring tools help your profits and the environment.

- Route optimization tools to limit road miles
- Overfill and dangerous pressure alerts to reduce leaks
- Temperature and other parameter tracking to ensure safe operations

## **HARDWARE**

#### The Industry's Most Trusted Tank Monitors.

## **FTM**Fluid Tank Monitor

High-reliability monitoring for chemicals, oils, lubricants and fuels.

The FTM provides accurate and reliable tank monitoring across a range of environments, including chemicals, oils, lubricants and fuel. Future-proofed with LTE communication technology, the FTM is installed in minutes, and provides distributors with up-to-date visibility of customer inventory levels via desktop or mobile devices.

- Flexible mounting options for easy installation
- · Accommodates a wide range of tank shapes and sizes
- Built to withstand the harshest climates
- Communicates on LTE to protect against network obsolescence
- Available on multiple cellular networks and satellite



BASIC SPECIFICATIONS		
Dimensions	180 x 165 x 102mm / 7.1" x 6.5" x 4.0"	
Radio	Cat1, Cat M1, Satellite	
Power Inputs	Primary lithium battery	
Battery Life	Up to 5 years	
Warranty	Fully warrantied device and sensor	
Material	Polycarbonate	

#### **DPW900**

Anova's flagship monitor for bulk tanks, and other challenging applications.

Our remote monitoring workhorse, the DW900 provides accurate, dependable, easy-to-install bulk tank monitoring.

- Multi-tank monitor with display
- · Local visibility to level and during fill events
- Multiple power options
- Multiple Radio Options, including Cell + Sat backup
- Up to four sensor inputs
- Utilize one of several different expansion cards available

SENSOR OPTIONS		
PVC + Kalrez + Teflon	Bleach, mild caustics, NaOH, KOH, Ammonia	
PVDF + Kalrez + Teflon	Caustics or lower temp needs	
Stainless (304/316 mix) + Viton + Teflon	Fuels, Lubricants, Oils, UAN, De-icing fluid, Hydrogen Peroxide	
Radar	Almost anything	



## BASIC SPECIFICATIONS Dimensions 170 x 140 x 95mm / 67" x 5.5" x 3.7" Radio 4G LTE, and/or iridium satellite Power Inputs Primary lithium battery, solar, univ main Battery Life 5-year warranty

Fully warrantied device and sensor

Polycarbonate, Polyurethane gasket

## FTM-IS Fluid Tank Monitor

Intrinsically safe (IS), high-reliability monitoring for chemicals, oils, lubricants, and fuels in hazardous locations.

The FTM-IS provides accurate and reliable tank monitoring across a range of hazardous environments, including chemicals, oils, lubricants and fuel. Future-proofed with LTE communications technology, the FTM-IS is installed in minutes and provides distributors with up-to-date visibility of customer inventory levels via desktop or mobile devices.

- Flexible mounting options for easy installation
- Accommodates a wide range of tank shapes and sizes
- Intrinsically safe
- Communicates on LTE to protect against network obsolescence
- Available on multiple cellular networks



BASIC SPECIFICATIONS		
Dimensions	180 x 165 x 102mm / 7.1" x 6.5" x 4.0"	
Radio	Cat M1	
Power Inputs	Primary lithium battery	
Battery Life	Up to 5 years	
Warranty	Fully warrantied device and sensor	
Material	Polycarbonate	

#### **DPW105**

Full-feature monitor for bulk tanks.

The DPW105 provides top-of-the-line monitoring for industrial bulk tanks. Reduce delivery costs, prevent stock-outs, and provide customers with peace-of-mind.

- · Single tank monitor with display
- Fill mode to monitor level during fills
- Efficient, low-power design for long battery life
- Accommodates a wide range of tank shapes and sizes

SENSOR OPTIONS	
PVC + Kalrez + Teflon	Bleach, mild caustics, NaOH, KOH, Ammonia
PVDF + Kalrez + Teflon	Caustics or lower temp needs
Stainless (304/316 mix) + Viton + Teflon	Fuels, Lubricants, Oils, UAN, De-icing fluid, Hydrogen Peroxide



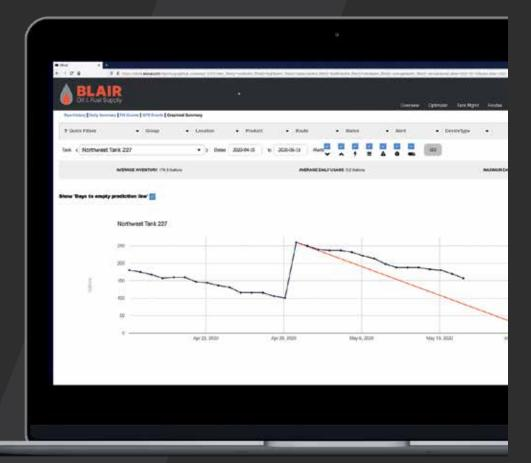
BASIC SPECIFICATIONS		
Dimensions	130 x 130 x 60mm / 5.1" x 5.1" x 2.4"	
Radio	4G LTE	
Power Inputs	Primary lithium battery	
Battery Life	5-year warranty	
Temp Range	-40° to 80°C / -40° to 175°F	
Material	Polycarbonate	

#### **Monitor and Forecast with**

## ACTIONABLE SOFTWARE AND MOBILE APPS

Anova's actionable software enables suppliers to optimize deliveries with industry-leading forecasting tools. The easy-to-use, web-based software enables monitoring data to be viewed and sorted in several ways, from high-level overviews or by drilling down to detailed, individual monitor information.

- Quick filters and ad-hoc filtering and sorting for fast, flexible access to information
- · Customizable views of field-level data
- Export to XLS/CSV for complex data reports
- · Advanced alert and notification options
- Integrate your back-office software with xFluid APIs for automated delivery reports
- Integrated mobile app available for monitor installation and calibration



# ANOVA AN

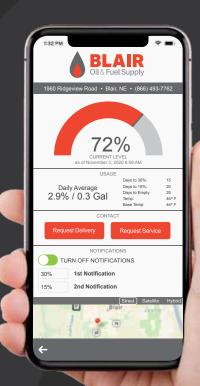
# ANOM Compliant Compl

## Engage customers directly with Anova's consumer app

## MyTankApp

Providing your customers with your own branded MyTankApp builds loyalty and gives you a direct line of customer communication.

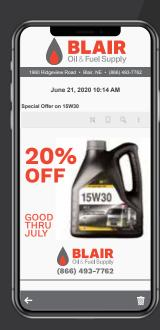
- Build customer loyalty by making it easy for customers to do business with you
- Send ads, coupons, contracts, and more with direct marketing tools
- Customize with your logo and colors to build brand recognition
- Enable one-click delivery and service calls
- Communicate proactively with all will-call customers regarding deliveries



#### **Marketing Tools**

#### **Marketing Campaigns**

- Send any type of message to your users through the app: advertisements, newsletters, safety updates, coupons, etc.
- Create and manage campaigns with the easy-to-use desktop interface
- Upload graphics, HTML, or plain text to create the campaign
- Categorize users to target specific groups of customers






#### Banner Messaging |-

 Display a short message to all of your users every time they login. Also displays on email reports.





8

## ANOVA

#### **TRANSFORM**

#### TRANSFORM YOUR BUSINESS:

- A comprehensive software and service to drive productivity and profitability.
- Our experts, your delivery data, and Anova's Transform analytics.
- Cycle through the Transform process, assess progress and drive new outcomes with each round.
   Review distribution and customer data with our fivestep process, action insights from clearly presented next steps, and evaluate outcomes and benchmark progress in your industry.

#### **FIVE DETAILED ASSESSMENTS**











#### **1** Historical Analysis

 Comprehensive analysis of your historical delivery data quickly highlights the accounts with the highest potential ROI, if monitored, and other insights.

## 2 District, Truck, and Customer Profitability

 Easily track performance by district, truck, and account, and other insights.

#### 3 Optimization Strategy

- Identify the best locations to place your tank monitors for the highest returns
- Pinpoint runout risks and avoid customer churn
- Optimize routes
- Reveal unprofitable accounts

#### 4. Align Operations

• Integrate delivery systems and track improvement.

### **5** Change Management Assessment

- Quantify your savings by tracking and reporting ongoing performance across multiple key indicators.
- Analyze unmonitored versus monitored performance, and account for seasonal adjustments.
- Map out a multi-year business plan, and more.

## Higher Margins

**Less Churn** 

**OUTCOMES** 

%☆

Better Fill Efficiency

**Fewer Runouts** 

Better Truck Use More Delivered Volume

#### COMPONENTS



**Store Data** 



**Perform Analysis** 



**Deliver Insight** 

Start Fill Efficiency %



Routing And Vehicle Tracking Enterprise Resource Planning

Scheduling

Forecasting



Improved Fill Efficiency

## EVERY SERVICE YOU NEED



#### **INSTALLATION SERVICES**

Expert, efficient installations - for any scale project.

- Save time and labor while your team stays focused on daily operations
- Accurately capture valuable tank information, GPS location, and photographic documentation of every
- documentation of every installation and upgrade performed
- Large deployments executed quickly and methodically, regardless of location or area size.
- Logistics only option, equip your team with Anova's advanced logistical and dispatching support, as well as installation mobile apps with step-by-step instructions (shown right)





#### **CUSTOMER SUPPORT**

**Three Layers of Expert Customer Support** 

#### **1.** Responsive Front-Line Support

- Equipment and Application Support
- Return Material Authorization (RMA)
- Troubleshooting
- Provided by your trained personnel or Anova

#### 2. Advanced Technical Support

- Advanced technical expertise and problem solving
- Provided by Anova Support technicians

#### 3. Flexible Custom Support

- Change Requests
- Code and system-level enhancement
- New software development

## MORE THAN A VENDOR, WE ARE YOUR PARTNER

We partner with our customers to help them transform their businesses. Beyond the foundation of our trusted tank monitors, actionable software, and comprehensive integration services, our business intelligence and analytic tools, and services, help them digitize operations and drive profitability.



#### **TRAINING**

**Comprehensive Training for Your Staff** 

- Adapted to your needs
- Delivered by expert guides
- Built to drive maximum value from Anova products



#### **INTEGRATION**

Integrating the full-function Anova platform with your supply chain drives even greater:

- Cost reduction
- Runout avoidance, and Increased customer satisfaction

Integrate your ERP and back office systems with help from:

- Anova API
- Anova Integration Services



JD EDWARDS











12

## HaaS (HARDWARE-AS-A-SERVICE)

#### **Start Monitoring Now. No Upfront Costs.**

Bundle tank monitoring hardware, software, communications, and more into one easy, monthly subscription.



#### **INCLUDES:**

Implement monitoring without purchasing a monitor

**Deployment Guidance** 

✓ Communication and Hosting

√ Software Best-in-class tools to track and forecast usage

Empower your field and operations teams, and customers

Connections to ERPs and back-office systems

Expert technical help available 24/7

#### **EVERYTHING YOU NEED**

Monitors, software, communications, integration, and support.



#### LIFETIME REPLACEMENTS

Anova sends replacement monitors at no additional cost for the lifetime of the contract.



#### **PAYS FOR ITSELF**

Monitor more tanks, save on distribution costs, and drive rapid operational returns.



#### ✓ Remote Monitoring Hardware

#### Identify best locations to monitor for immediate ROI

#### High-security data transmission and storage

#### ✓ Mobile Apps

#### ✓ API Integration

#### **Vorld-Class Customer Support** ✓



## **ABOUT US**

We are the leading global provider of IIoT solutions to remotely manage industrial assets. We have over 30 years of experience in the design, installation and maintenance of wireless hardware, software technologies and cloud-based analytics. With hundreds of thousands of devices monitoring cryogenic gases, LPG/propane, LNG, chemicals, oils, lubricants, fuels, and water, Anova is connecting the industrial world, for better.

For additional information, visit www.anova.com.

#### **GET IN TOUCH**

/ 866.493.7762

/ enquiry@anova.com

/ anova.com

in 😉 🖪 anovasolutions







866.493.7762 enquiry@anova.com **anova**.com

